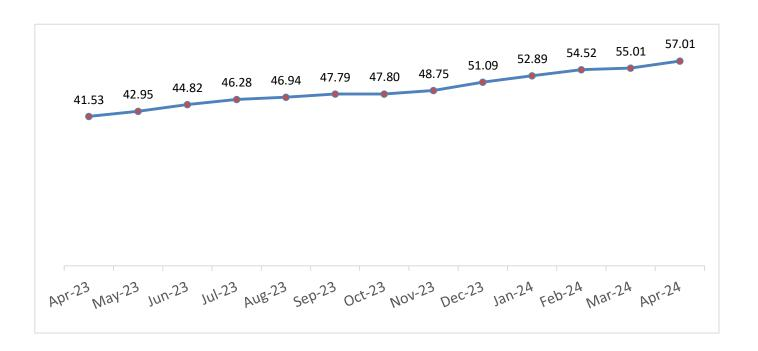
Total Assets (Rs. Trillion)





Assets managed by the Indian mutual fund industry has increased from Rs. 41.53 trillion in April 2023 to Rs. 57.01 trillion in April 2024. That represents 37.29% increase in assets over April 2024

Assets are measured as average assets for the month.

Rs. Trillion is equivalent to Rs. lac Cr.

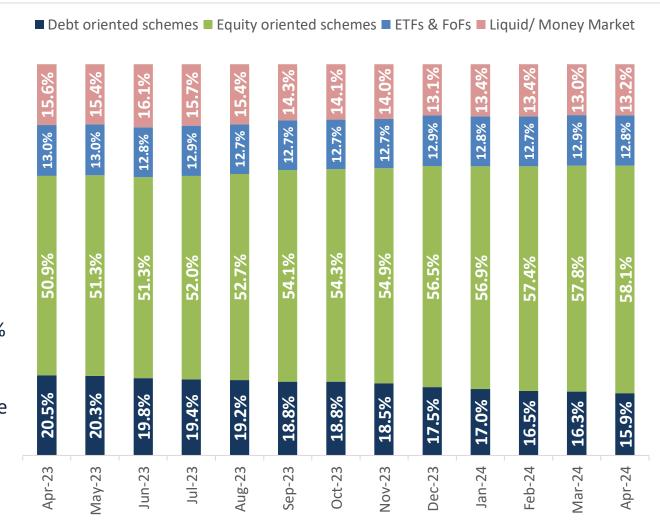
Scheme wise Composition of Assets



The proportionate share of equity-oriented schemes is now 58.1% of the industry assets in April 2024,up from 50.9% in April 2023.

The proportionate share of debt-oriented schemes is 15.9% of industry assets in April 2024, down from 20.5% in April 2023.

Decrease in ETF market share from 13.0% in April 2023 to 12.8% in April 2024



Equity-oriented schemes include equity and balance funds.

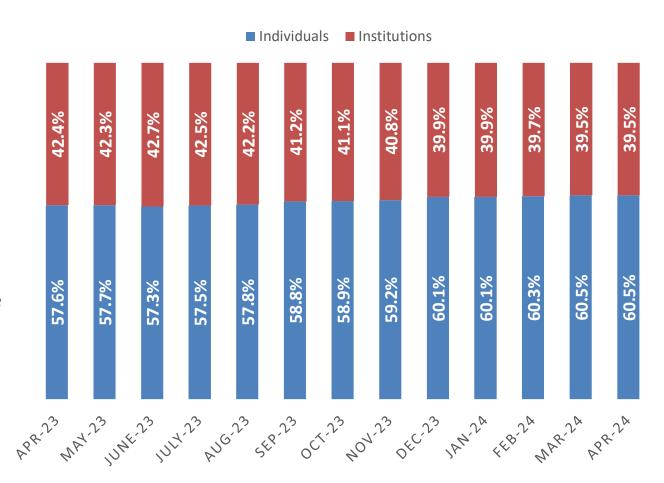
Industry Trends April 2024 2

Investor Type-wise Composition of Mutual Fund Assets



Individual investors now hold a relatively higher share of industry assets, i.e. 60.5% in April 2024, compared with 57.6% in April 2023

Institutional investors account for 39.5% of the assets, of which corporates are 95%. The rest are Indian and foreign institutions and banks.

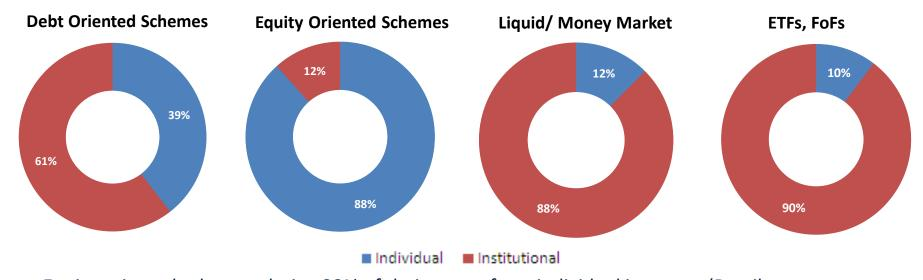


Institutions include domestic and foreign institutions and banks. HNIs are investors who invest with a ticket size of Rs.2 lakhs or above.

Industry Trends April 2024

Investor Categories Across Scheme Types





Equity-oriented schemes derive 88% of their assets from individual investors (Retail + HNI)

Institutional investors dominate liquid and money market schemes (88%), debtoriented schemes (61%) and ETFs, FOFs (90%).

* In Apr 23-

- Equity-oriented schemes derived 89% of their assets from individual investors.
- Institutional investors dominated liquid and money market schemes (89%), debtoriented schemes (57%) and ETFs, FOFs (89%).

Institutions include domestic and foreign institutions and banks. HNIs are investors who invest with a ticket size of Rs. 2 lakhs or above. Equity-oriented schemes include equity and balanced funds.

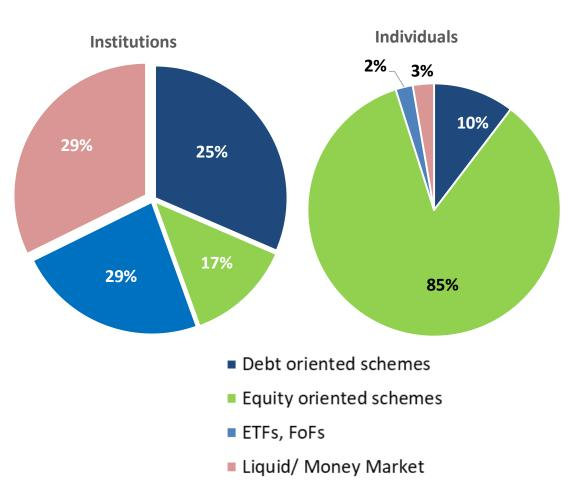
Composition of Investors' Holdings



Individual investors primarily hold equity-oriented schemes while institutions hold liquid, debtoriented schemes and ETFs, FoFs

85 % of individual investor assets are held in equity-oriented schemes.

53% of institutions assets are held in liquid / money market schemes and debt-oriented schemes.



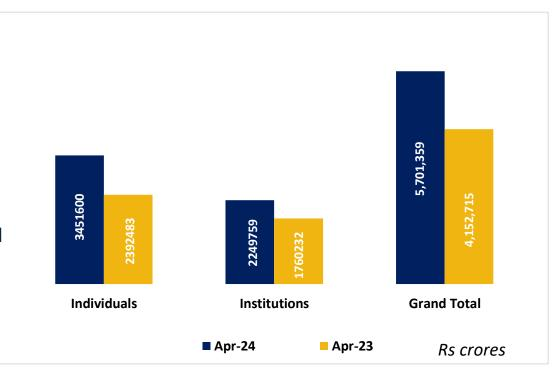
Institutions include domestic and foreign institutions and banks. Individuals include HNIs or investors who invest with a ticket size of Rs. 2 lakhs or above. Equity-oriented schemes include equity and balanced funds.

Growth in Assets



The value of assets held by individual investors in mutual funds increased from Rs.23.92 lac cr in April 2023 to Rs. 34.52 lac cr in April 2024, an increase of 44.27%.

The value of Institutional assets has increased from Rs.17.60 lac cr in April 2023 to Rs.22.50 lac cr in April 2024 an increase of 27.81%.



Institutions include domestic and foreign institutions and banks.

Rs. lac cr is equivalent to Rs. Trillion.